NON-CONTROLLED COPY

INFORMATION SUBJECT TO CHANGE WITHOUT NOTICE

VERIFY REV LEVEL OF PAPER COPY WITH REV LEVEL ON PPC WEB SITE

NOZZLE SCHEDULE & ACCESSORIES						
SERVICE	MK	STOCK NO.	SIZE	FITTING	DEG	ELEV

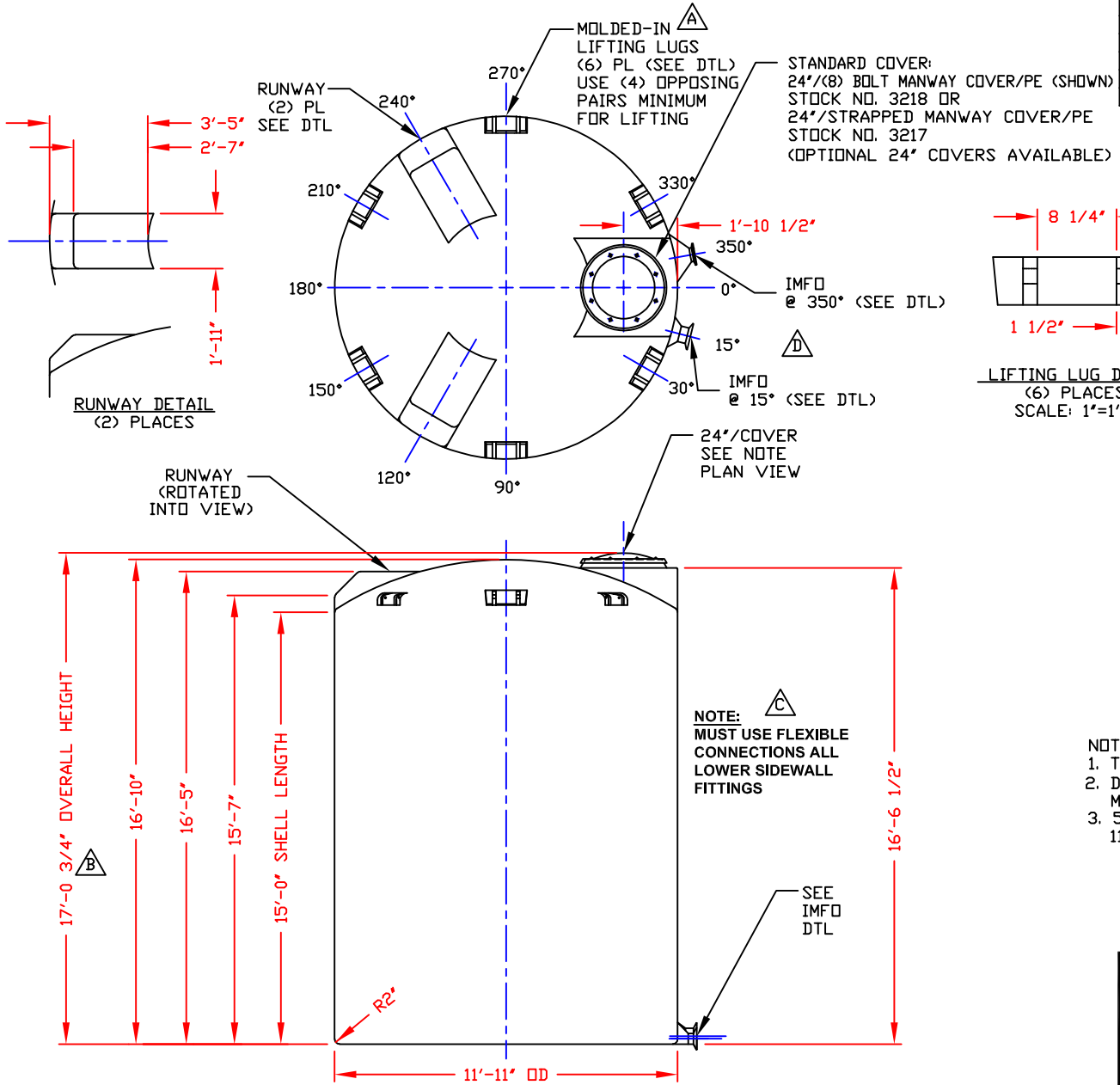

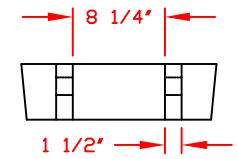

LIFTING LUG DETAIL
(6) PLACES
SCALE: 1"=1'-0"

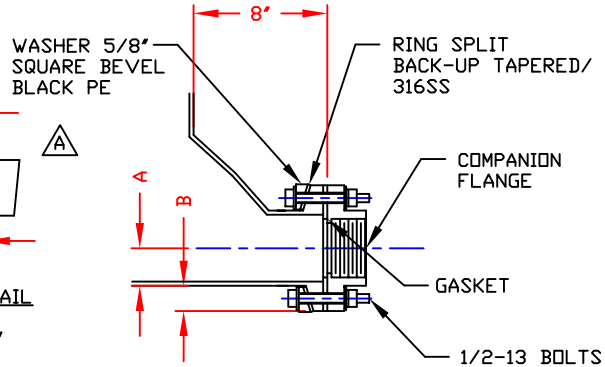

DIMENSION CHART		
PIPE SIZE	A	B
4"	2 1/4"	2 1/4"
6"	3 5/16"	2 3/16"

IMFO NOZZLE DETAIL
(INTEGRALLY MOLDED FLANGED OUTLET)
SCALE: NONE

NOTE: (2) IMFO NOZZLES MAY BE MOLDED IN TANK
(1) @ 15° & (1) @ 350°
4" IS STANDARD ON BOTH
(1) 6" IS AVAILABLE @ EITHER LOCATION, BUT ONLY (1)
IF IMFO LOCATED @ 350°, LOCATE LADDER @ 2.5° W/CURVED SIDEWALL BRACKET
EITHER OR BOTH MAY BE BLOCKED OFF
E

NOTES:
1. THIS IS A COMPUTER GENERATED DWG. DO NOT REVISE BY HAND.
2. DIMENSIONS WILL VARY ±3% DUE TO VARIATIONS IN MULTIPLE MOLDS & CONDITIONS PREVALENT DURING MANUFACTURE & USAGE.
3. 5 1/2" WIDE MOLDED IN GALLONAGE MARKERS @ APPROX 23° UP TO 11200 GAL--AVOID WHEN PLACING FITTINGS.

CALCULATED CAPACITIES/ VOLUME IN U.S. GALLONS		
DESIGN CAP	DOME VOL	TOTAL VOL
12150	675	12825

CONFIDENTIAL PROPERTY OF POLY PROCESSING COMPANY NOT FOR REPRINT OR USE WITHOUT PERMISSION

DWG TITLE: 12150 GALLON DOUBLE IMFO TANK

SCALE: 1/4"=1'-0"

DATE: 09/19/19

PolyProcessing SOLUTIONS, SIMPLIFIED.
Central Region
P.O. Box 4159 (71211)
2201 Old Sterlington Rd.
Monroe, LA 71203
(318) 343-7565
FAX (318) 343-8795

DR: B. HARPER

CK:

SHEET 1 OF 1

COMPUTER FILE: IMFO-F-12150

REV: E

REV	DESCRIPTION
"E"	REVISED IMFO NOTE BY:JB 4/8/13 CK:WM
"D"	REVISED IMFO LOCATIONS BY:MBW 2/7/06 CK:JB
"C"	ADDED FITTING NOTE BY:MBW 3/3/03 CK:JB
"B"	ADDED DIMENSION BY:JB 10/22/02 CK:MBW
"A"	ADDED LIFTING LUGS & DETAIL BY:JB 6/5/02 CK:WM

B-25